

### **LUX-EQUITY PHARMA & HEALTH CARE (abs.)**

Sector or Thematic Funds

ISIN code (cap.) LU0098930083

#### **RISK LEVEL**



#### **KEY FIGURES**

NAV (cap.) at 13/02/2018 (en EUR)

180.69

Total assets of the subfund (in mio EUR)

30.61

Aggregated Return (for 1 year)

-7.24 %

Aggregated Return (for 3 years)

-7.79 %

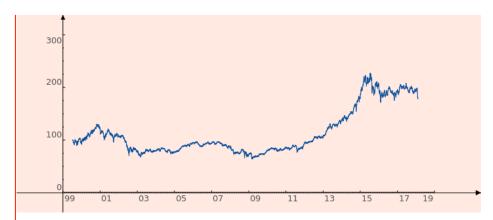
Aggregated Return (for 5 years)

64.79 %

### CHARACTERISTICS OF THE SUBFUND

SUBFUND	LUX-EQUITY PHARMA & HEALTH CARE (abs.)
NAV	180.69 EUR
Reference Currency	EUR
Date of issue	12/07/1999
Calculation of the NAV	Daily
Custodian bank	Spuerkeess
ISIN code (cap.)	LU0098930083
Total assets of the subfund (in mio)	30.61 EUR
Cut-off time	12:00 (GMT+1)

#### **PRICE EVOLUTION**



#### **INVESTMENT POLICY**

LUX-EQUITY PHARMA & HEALTH CARE invests its assets mainly in equities with a high stock market capitalization based in OECD countries, and in particular in the Euro zone and the United States. By taking a sectoriel approach, the portfolio is made up of securities representing the following sectors in particular:pharmaceuticals-biotechnology-health care

#### **AGGREGATED RETURN\***

YTD (02/01/2018)	-5.70 %
for 1 month (12/01/2018)	-7.74 %
for 3 months (13/11/2017)	-5.49 %
for 6 months (11/08/2017)	-5.48 %
for 1 year (13/02/2017)	-7.24 %
for 3 years (13/02/2015)	-7.79 %
for 5 years (13/02/2013)	64.79 %
as from creation (12/07/1999)	80.69 %

<sup>\*</sup> based on the NAV of the capitalization shares

#### CHARGES

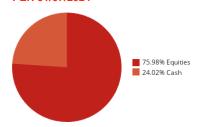
Entry charges	2.50 %	
Exit charges	0.00 %	
Charges taken from the fund over a year		
Ongoing charges	1.46 %	
Charges taken from the fund under certain specific conditions		
Performance fee	None	

Detailed Informations about the charges are in our publication "Principaux tarifs bancaires" available at <a href="https://www.spuerkeess.lu">www.spuerkeess.lu</a> and in our branches.

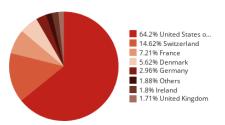
# TOP EQUITY INVESTMENTS AS PER 31/07/2024

Roche Holding Ltd Pref	5.996 %
Novartis AG Reg	5.112 %
Johnson & Johnson	4.459 %
United Health Group Inc	4.449 %
Merck & Co Inc	3.531 %

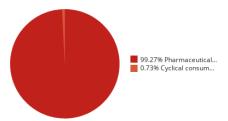
## INVESTMENT ALLOCATION AS PER 31/07/2024



## GEOGRAPHICAL BREAKDOWN OF THE EQUITY INVESTMENTS AS PER 31/07/2024



## SECTOR BREAKDOWN OF THE EQUITY INVESTMENT AS PER 31/07/2024





#### **IMPORTANT NOTICE**

Please note that the above subfund may only be distributed in Luxembourg. Shares of funds of our lux|funds range may not be sold to US Persons.

Any subscription must be done on the basis of the fund's prospectus in effect at the time of subscription and the KIID ("Key Investor Information Document"), accompanied by the latest annual report or, if more recent, the latest interim report.

For every subscription today (day D) before noon (Luxembourg time), the NAV applicable will be the NAV dated today (D), which will be calculated and published the next day (day D+1), except for Sundays and holidays.

The indicated historical performance levels are not a guarantee of similar growth in value in the future. Losses of value cannot be ruled out, and Spuerkeess may not be held liable for them. The actuarial yield represents the yield obtained when a bond portfolio is held to maturity.

The level of risk is determined on the basis of the historical performance of the last five years and should not be considered a reliable indicator of the future risk profile of the compartment. It represents the risk of fluctuations in the net asset value per share and may change over time. Level 1 represents the lowest risk, and level 7 represents the highest risk. The higher the risk, the longer the recommended investment period. For details on the risks involved, please consult the KIID.

The entry and exit charges are those indicated in the prospectus. The actual applicable charges may be consulted in our brochure "General tariffs on financial instruments" available at www.spuerkeess.lu and at Spuerkeess branches.

Tax information about the fund is available at www.luxfunds.lu and at Spuerkeess branches. It is recommended that investors consult their own legal and tax advisers before investing in the fund.

This document is provided solely for information purposes and cannot be considered legal, tax, or investment advice.